



## Window system with slim profiles **MB-SLIMLINE**

Highly insulated, MB-Slimline window system with thermal break is intended for fabrication of external structure elements such as various types of highly resistant, inward-openable windows (side-hung, hopper, tilt-and-turn windows) and fixed windows of an excellent water resistance, air tightness, and sound insulation performance.

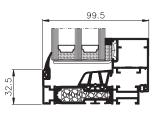
With its very small-width aluminium profiles, visible from the external side of the construction, MB-Slimline enables to fabricate casements in two variants – with visible or invisible profiles (SG) from the external side of the structure. When invisible casements are used, the appearance of openable and fixed units is almost identical. This system can also greatly replace the old-style windows, made of steel profiles and maintain a similar appearance from the outside of the construction, while significantly increasing the thermal insulation of the partition.

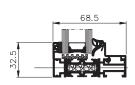


U<sub>w</sub> from 0.8 W/(m<sup>2</sup>K)

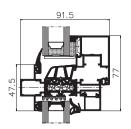
## WINDOW SYSTEM WITH SLIM PROFILES / MB-SLIMLINE



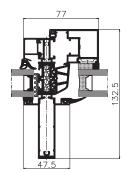




opening window - cross section fixed window - cross section



fixed and opening window - cross section



fixed and opening window – cross section

## FUNCTIONALITY AND AESTHETICS

• high resistance to water & air infiltration plus an excellent thermal insulation can be obtained thanks to the special shape of the central gasket

- $\cdot\,$  good thermal insulation  $U_w$  from 0.8 W/(m²K)
- $\cdot\,$  important glazing range, up to 81 mm
- $\cdot$  the use of typical "Euro" grooves enables installation of most of the available fittings
- the construction method is maximally simplified. Profile connections (corner & T-connections) are performed by bolting or studding

| TECHNICAL SPECIFICATION                 | MB-SLIMLINE  |
|---|--|
| Frame depth                             | 68.5 – 123.5 mm / 90.5 – 145.5 mm                      |
| Sash depth                              | 77.5 mm / 99.5 mm                                      |
| A RANGE OF GLAZING                      |  |
| Fixed / opened window for 68,5 mm frame | 8 – 50 mm / 17 – 59 mm                                 |
| Fixed / opened window for 90,5 mm frame | 30 – 72 mm / 39 – 81 mm                                |
| SIZE AND WEIGHT LIMITATIONS             |  |
| Max. size of window (H×L)               | H to 2400 mm, L to 1400 mm; H to 2100 mm, L to 1600 mm |
| Max. weight of sash                     | 150 kg   |

| PERFORMANCE        | MB-SLIMLINE                     |
|--------------------|---------------------------------|
| Air Permeability   | class 4, EN 1026; EN 12207      |
| Watertightness     | class E 1500, EN 1027; EN 12208 |
| Thermal insulation | U <sub>w</sub> from 0.8 W/(m²K) |



## ALUPROF SA

ul. Warszawska 153, 43-300 Bielsko-Biała, Poland tel. +48 33 81 95 300, fax +48 33 82 20 512 e-mail: aluprof@aluprof.eu www.aluprof.eu